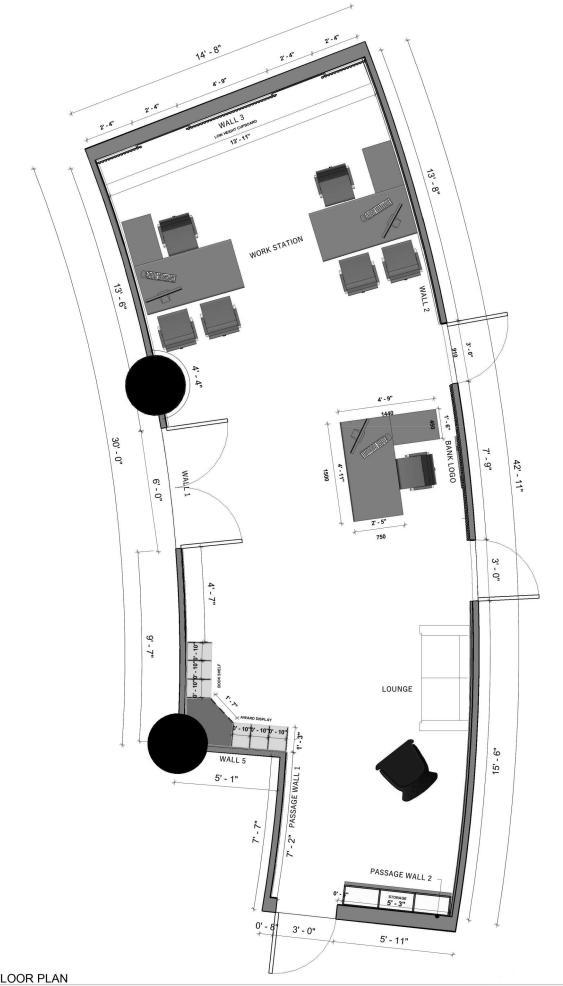
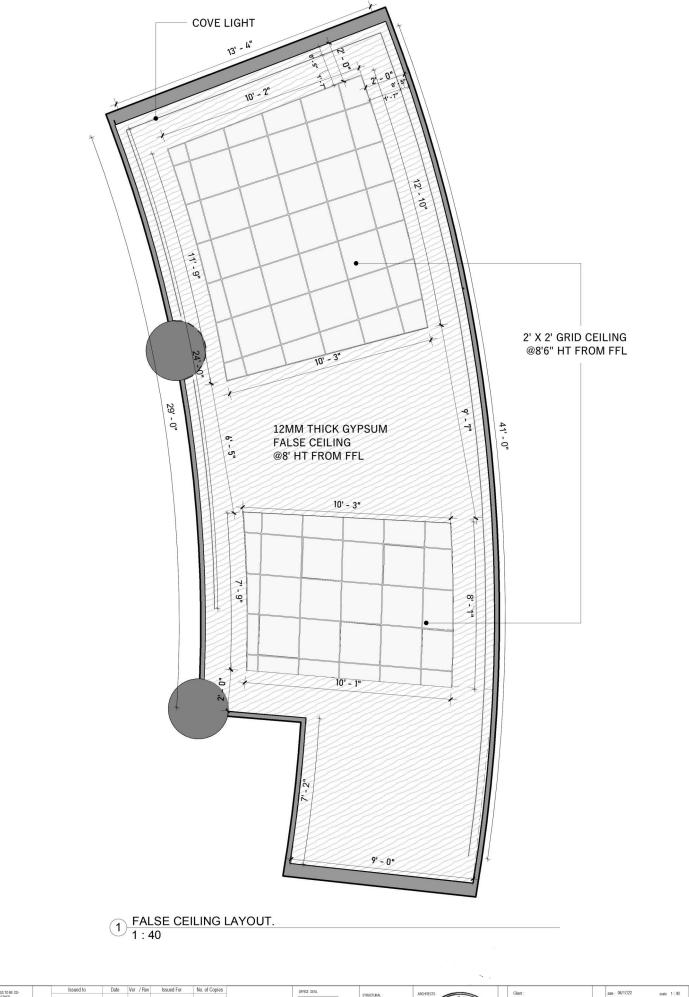


			A			10' - 8"		5'-	- 0"		TORAGE	B
2 →		1										
	: 40	Issued to	Date	Ver / Rev	Issued For	No. of Copies		OFFICE SEAL	STRUCTURAL :	ARCHITECTS	Client :	date : 08/08/22 scale 1 : 4
	: 40		Date		Issued For				STRUCTURAL : ELECTRICAL :	ARCHITECTS	Project :	date : 08/08/22 scale 1 : 4 drawn : Author
	ALL DRAWINGS TO BE CO- RELATED TO OTHER DWGS.DOCUMENTS, TEND ERSPECIFICATION, INCLOING OTHER OSULUTIANTS.SUPPLIER VANUFACTURERS		Date		Issued For		SITE COPY			ARCHITECTS	Project : Site :	
	ALL DRAWINGS TO BE CO- RELATED TO THER DWGS DOCLARINS, END INCLUDING OTHER CONSULTIVITS, SUPPLIER MARACTURES MARACTURES ANY		Date		Issued For		SITE COPY		ELECTRICAL :	ARCHITECTS	Project : Site : Title : WORKING DRAWINGS	drawn : Author
	ALL DRAWINGS TO BE CO- RELATED TO THER DWGS DOCLARINS, IEBO NOLDING OTHER CONSULTIVITS, SUPPLIER SMERAETURERS MARKATURERS MARKATURERS MARKATURERS		Date		Issued For		SITE COPY CONSULTANT COPY CONTRACTOR COPY OFFICE COPY		ELECTRICAL : PHE & FIRE :	ARCHITECTS	Project : Site :	drawn : Author ckd by: Checker

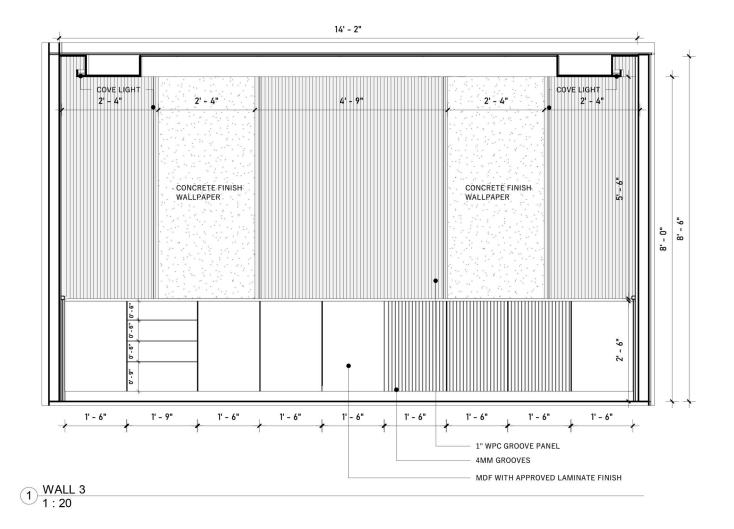


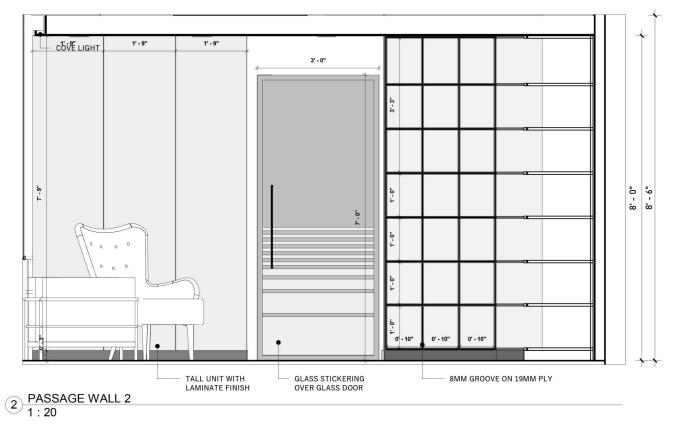
1 FLOOR PLAN 1:40

											** .		
NORTH	ALL DRAWINGS TO BE CO-		Issued to	Date	Ver / Rev	Issued For	No. of Copies	-	OFFICE SEAL	STRUCTURAL :	ARCHITECTS	Client :	date : 05/03/22 scale 1 : 40
	RELATED TO D'HER DIMOS, DOLMANTS, TENDER/SPE CIPICATION, INCLUDING OTHER CONSULTANTS, SUPPLIES, MANUFACTURESS BEFORE EXECUTION AND DISCREPANCY/MARKUITY TO BE BROUGHT TO ARCHIECTS NOTCE IN WRITING, REASONABLY IN ADVANCE.	issue & revisions						CLENT COPY STE COPY ONSULTANT COPY ONSULTANT COPY ORFIGE COPY ORFIGE COPY ORFIGE COPY		STRUCTURAL : ELECTRICAL : PRE & FRE : LANDSCAPE : D.S. & P.M.C :	CHENNAL BOD	The second secon	diain : Author clid by: Checker deg fille: FLOOR PLAN deg ro: WD / A101
													version/ revision :




NORTH	ALL DRAWINGS TO BE CO-		Issued to	Date	Ver / Rev	Issued For	No. of Copies		OFFICE SEAL				05.47.00
	RELATED TO OTHER									STRUCTURAL :	ARCHITECTS	Client :	date : 06/17/22 scale 1 : 40
\frown	DWGS, DOCUMENTS, TENDER/SPE CIFICATION, INCLIDING OTHER CONSULTANTS SUPPLIERS.	ions						CLIENT COPY		ELECTRICAL	ANDANTEC	Project : Site :	drawn : Author
	MANUFACTURERS BEFORE EXECUTION. ANY DISCREPANCY/AMBIGUITY TO	& revis						CONSULTANT COPY CONTRACTOR COPY OFFICE COPY		PHE & FIRE :	N N N	Title : WORKING DRAWINGS	ckd by Checker
	BE BROUGHT TO ARCHITECTS NOTICE IN WRITING	Sue						C ORIGNAL COPY		LANDSCAPE :	I I I	ALL THE DIMENSIONS IN feet and inches (FI) DONOT SCALE THE DRAWING, FOLLOW THE	dwg file : FLASE CEILING LAYOUT
	REASONABLY IN ADVANCE.	22.								QS &PMC:	CHENNAL SUS	DIMENSIONS MENTIONED. ALL DIMENSIONS TO BE CHECKED AT SITE, DO NOT USE THE DRAWING FOR ANY	dwg.no: WD / A106
											CHENNAL	OTHER PURPOSE THAN IT IS MENT FOR	version/ revision :



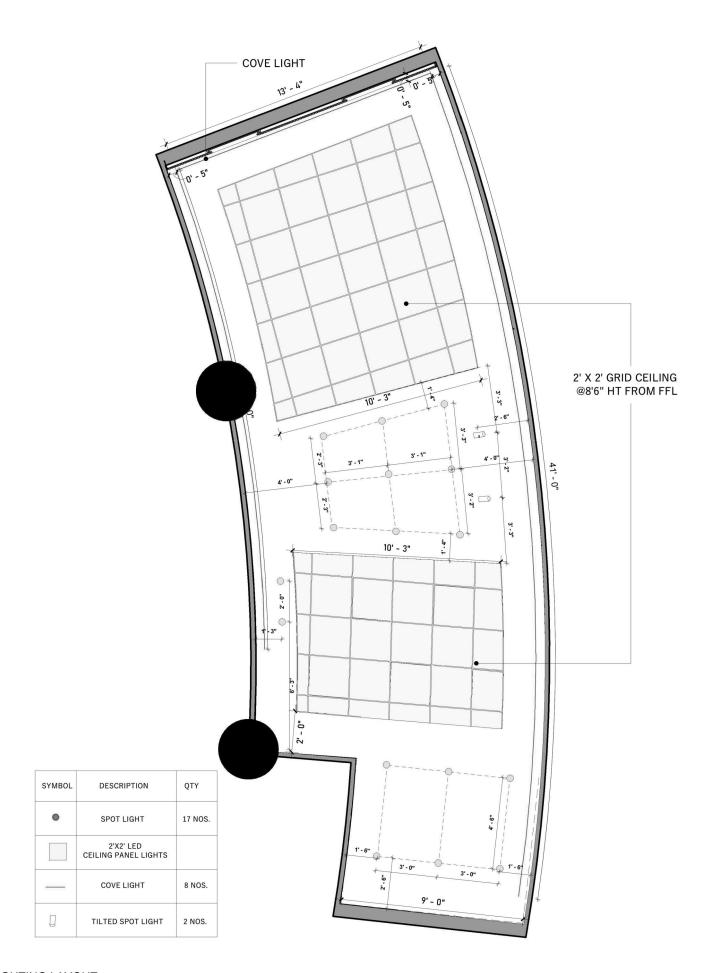






1.40													
NORTH	ALL DRAWINGS TO BE CO- RELATE DI O THER MOSS, DOCUMENTS, TRIVERSIPE CIPICATION MULLIONIG OTHER AUXILIONIG OTHER MULLIONIG OTHER DECUTION AVE DISSOPERANCY, AMEGUITY TO BE BROUGHT TO ARCHITECTS INDIDE IN WIRTING, REASDINABLY IN ADVANCE	issue & revisions	Issued to	Date	Ver / Rev	Issued For	No. of Copies	CLENT COPY STE COPY CONSLITANT COPY CONSLITANT COPY OFFICE COPY OFFICE COPY	DIFICE SEAL	STRUCTURAL : ELECTRICAL : PHE & FRE : LANDSCAPE : Q.S. & P.M.C :	ACCHELS	Client : Pojid : Site : Tite : WORKING DRAWINGS JL : In COMMONIC DRAWING SCA JL : In COMMONIC IN the Internet Description of the Internet on A Description of the Oracida A Description of the Internet on Any Oracida A Description of the Internet on Any	det: 06/17/22 sole 1:40 dram: Author detar: Checker deg the: USHTINGLAYOUT deg to: WD/A109 vessor reliator:

1 LIGHTING LAYOUT 1:40



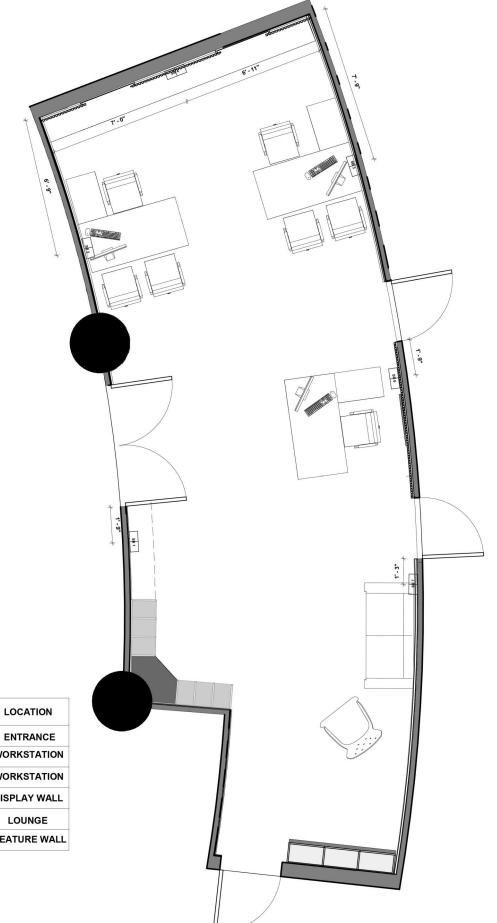
	R d'II
ANCE	
TATION	
WALL	
GE	< ` ` ` >

SYMBOL	DESCRIPTION	QTY
0	SPOT LIGHT	17 NOS.
	2'X2' LED CEILING PANEL LIGHTS	11 NOS.
-	COVE LIGHT	8 NOS.
	TILTED SPOT LIGHT	2 NOS.

	DESCRIPTION	HT FROM FFL	LOCATION
SB1		4'6"	ENTRANCE
SB 2	P 2	2'6"	WORKSTATION
SB3	PP7 2	2'6"	WORKSTATION
SB4		3'6"	DISPLAY WALL
SB 6		4'6"	LOUNGE
SB 6	P 2	1'6"	FEATURE WALL

1 LOOPING LAYOUT

0 1 : 40												
NORTH ALL DRAWNES TO BE CO- RELATED TO DHEN MALE TO TO DHEN TO ADDRESS FOR DE DE COLTING MALE TO TO DHEN TO ADDRESS FOR DE DE COLTING MALE TO TO DHEN TO ADDRESS FOR DE TO ADDRESS FOR D	revisions	Issued to	Date	Ver / Rev	Issued For	No. of Copies	CLENT COPY SITE COPY CONSULTANT COPY CONSULTANT COPY CONTRACTOR COPY CONTRACTORY COPY	OFFICE SEAL	STRUCTURAL : ELECTRICAL : PHE & FRE : LINDSCAPE : Q.S. & P.M.C :	ACHIELS	Client : Project : Site : Tate : WORKING DRAWINGS AL: The COMMONGE IN that and inclusing the point focult for downed, focus must point focult for downed, focus must point focus for downed, focus must client partoget after the fourth for downed clients partoget after the fourth for downed clients partoget after the fourth for downed prime partoget after the fourth for downed for the fourth for the fourth for the fourth for the fourth for the fourth for the fourth for the fourth for the fourth for the fourth for the fourth for the fourth for the fourth for the fourth for the fourth for the fourth for the fourth for the fourth fourth for the fourth for the fourth for the fourth for the fourth fourth for the fourth for the fourth for the fourth for the fourth fourth fourth for the fourth for the fourth for the fourth for the fourth fourth fourth fourth fourth for the fourth for the fourth fourth	det: 06/17/22 sole: 1:40 disen: Author dif fyr: Diesder deg file: LOOPING LAYOUT deg re: W0/ A110



	DESCRIPTION	HT FROM FFL	LOCATION
SB1		4'6"	ENTRANCE
SB 2	₩ 2	2'6"	WORKSTATION
SB 3	P 2	2'6"	WORKSTATION
SB 4	P 2	3'6"	DISPLAY WALL
SB 5		4'6"	LOUNGE
SB 6	₩ 2	1'6"	FEATURE WALL

1 SWITCH BOARD LAYOUT 1:40

											· · ·		
NORTH	ALL DRAWINGS TO BE CO- RELATED TO OTHER		Issued to	Date	Ver / Rev	Issued For	No. of Copies	-	OFFICE SEAL	STRUCTURAL :	ARCHITECTS	Client :	date: 06/17/22 scale 1:40
	INCLATED TO OTHER DWGS, DOCUMENTS, TENDER/SPE CIFICATION, INCLUDING OTHER CONSULTANTS SUPPLIERS.	sions						CLIENT COPY		ELECTRICAL :	ARCHITEC	Project : Site :	drawn : Author
	MANUFACTURERS BEFORE EXECUTION. ANY DISCREPANCY/AMBIGUITY TO	& revis						CONSULTANT COPY		PHE & FIRE :	XXNO X	Title : WORKING DRAWINGS	ckd by: Checker
	BE BROUGHT TO ARCHITECTS NOTICE IN WRITING	sue						CRIGNAL COPY		LANDSCAPE :	EU S	ALL THE DIMENSIONS IN feet and inches (FI) DONOT SCALE THE DRAWING, FOLLOW THE	dwg file : SWITCH BOARD LAYOUT
	REASONABLY IN ADVANCE.	.92								Q.S. & P.M.C.	* CHENNALSO	 DIMENSIONS MENTIONED ALL DIMENSIONS TO BE CHECKED AT SITE. DO NOT USE THE DRAWING FOR ANY 	dwg.no: WD/A111
								-				OTHER PURPOSE THAN IT IS MENT FOR	version/ revision :